# **KYOTO UNIVERSITY** Facts and Figures 2023–2024



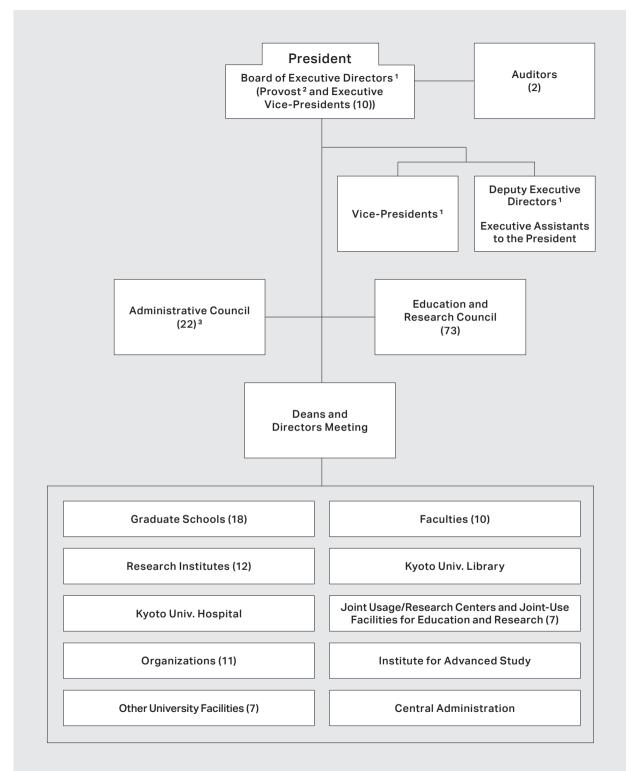


### Contents

Organizational Structure	1
Staff and Students	2
Finance	3
Industry-Academia Collaboration	4
University Facilities	6
Academic Exchange Memoranda	7
Double/Joint Degrees	11
On-site Laboratories	12
Overseas Offices and Facilities	14
Researchers from Abroad	16
Researchers going Abroad	17
Students from Abroad	18
Students going Abroad	20

### **Organizational Structure**

(As of Jul. 2023)



<sup>1</sup> Each of the executive vice-presidents, vice-presidents, and deputy executive directors is in charge of a different area of university affairs.

- <sup>2</sup> One executive vice-president concurrently serves as provost.
- <sup>3</sup> 22 members, 7 of whom are Kyoto University faculty and staff.

### **Staff and Students**

#### **University Faculty and Staff**

Desition	Number			Total		
Position	Perm	anent	Fixed	Term	Total	
President	1	-	-	-	1	-
Executive Directors	10	-	-	-	10	-
Auditors	2	-	-	-	2	-
Professors	960	(31)	120	(36)	1,080	(67)
Associate Professors	725	(59)	173	(33)	898	(92)
Senior Lecturers	182	(37)	106	(23)	288	(60)
Assistant Professors	785	(37)	471	(73)	1,256	(110)
Research Associates	1	-	-	-	1	-
Researchers (Non-teaching)	-		451		451	
Non-teaching Staff	2,893	(10)	765	(170)	3,658	(180)
Specialist Staff	7	-	68		75	
Total	5,566	(174)	2,154	(335)	7,720	(509)

Number of international faculty and staff shown in parenthesis

#### Enrollment

(As of	May 1	of each	year)
--------	-------	---------	-------

(As of May 1, 2023)

Year	Undergraduate	Graduate	Total
2023	12,852	9,574	22,426
2022	12,889	9,566	22,455
2021	13,038	9,577	22,615
2020	13,053	9,543	22,596
2019	13,094	9,535	22,629

#### **Number of Graduates**

Academic year	Undorgraduato	Grad	luate	Total
(Apr. 1–Mar. 31)	Undergraduate	Master's course	Doctoral course	TOTAL
2022	2,853	2,285	702	5,840
2021	2,998	2,307	711	6,016
2020	2,836	2,294	736	5,866
2019	2,832	2,387	681	5,900
2018	2,941	2,288	701	5,930

#### Number of Degrees Conferred

Academic year (Apr. 1–Mar. 31)	Master's degree	Doctoral degree
2022	2,285	765
2021	2,307	783
2020	2,294	800
2019	2,387	777
2018	2,288	772

#### Number of Professional Degrees Conferred (by Field)

Academic year (Apr. 1–Mar. 31)	Law	Medicine (Public Health)	Government	Management	Total
2022	117	32	39	101	289
2021	129	40	39	99	307
2020	129	38	38	88	293
2019	136	40	37	89	302
2018	133	26	42	81	282

2

### Finance

#### **Financial Statement**

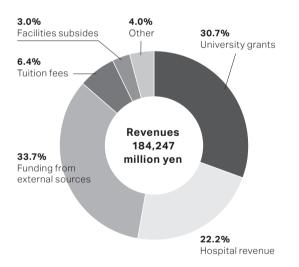
\*Calculations based on the exchange rate as of Mar. 31, 2023 (US\$1=¥133.53)

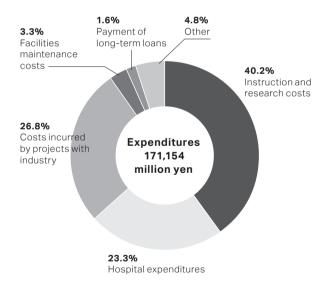
Category	Million yen	Million US\$
University grants	56,644	424.20
Hospital revenue	40,816	305.67
Funding from external sources	62,111	465.15
Tuition fees	11,870	88.89
Facilities subsidies	5,614	42.04
Other	7,192	53.86
Total	184,247	1379.82

#### Revenues in Academic Year 2022 (Apr. 1–Mar. 31)

#### Expenditures in Academic Year 2022 (Apr. 1–Mar. 31)

Category	Million yen	Million US\$
Instruction and research costs	68,738	514.78
Hospital expenditures	39,888	298.72
Costs incurred by projects with industry	45,943	344.07
Facilities maintenance costs	5,614	42.04
Payment of long-term loans	2,801	20.98
Other	8,170	61.18
Total	171,154	1281.76





### Industry-Academia Collaboration

#### **Invention Disclosure**

Academic year (Apr. 1–Mar. 31)	Number of invention disclosure reports submitted
2022	350
2021	405
2020	351
2019	411
2018	382
2017	361
2016	370
2015	439

#### **Patent Application and Acquisition**

	Domestic		Fore	eign
Academic year (Apr. 1–Mar. 31)	Number of patent applications	Number of patents issued	Number of patent applications <sup>1</sup>	Number of patents issued <sup>2</sup>
2022	298 (219)	201 (141)	408 (294)	158 (119)
2021	300 (212)	171 (118)	326 (223)	215 (137)
2020	272 (182)	189 (137)	533 (392)	240 (185)
2019	304 (213)	171 (132)	390 (238)	260 (166)
2018	257 (181)	148 (107)	373 (233)	302 (157)
2017	230 (148)	137 (104)	380 (254)	277 (172)
2016	286 (201)	188 (142)	398 (290)	258 (170)
2015	315 (227)	161 (120)	360 (260)	184 (126)
2014	313 (222)	161 (127)	340 (229)	179 (113)

Number of joint applications or co-owned patents shown in parenthesis

1 Applications under the Patent Cooperation Treaty, etc., count as one, regardless of the number of designated countries.

<sup>2</sup> Patents issued in multiple countries are counted once per country.

#### **Current Number of Patents**

urrent Number of Pate	(As of Mar. 31, 2023)
Domestic	Foreign
1,352 (872)	1,645 (1,075)

Number of joint applications or co-owned patents shown in parenthesis.

#### **Utilization of Intellectual Property**

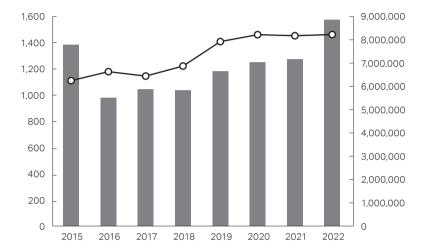
Academic	Pate	ents <sup>1</sup>	Copyrights <sup>2</sup>		Research materials		Total
year (Apr. 1–Mar. 31)	Number of licenses <sup>2</sup>	Revenue (thousand yen)	Number of licenses	Revenue (thousand yen)	Number of licenses	Revenue (thousand yen)	Revenue (thousand yen)
2022	233	1,176,188	16	2,298	63	108,211	1,286,697
2021	186	928,384	16	10,119	58	59,976	998,479
2020	186	738,087	13	44,348	48	69,198	851,633
2019	218	678,293	15	2,216	71	39,560	720,069
2018	177	617,343	10	5,256	75	95,347	717,946
2017	179	640,395	11	2,639	69	60,862	703,896
2016	159	460,036	11	3,120	67	80,347	543,503
2015	144	371,154	11	2,780	53	14,768	388,702
2014	158	357,570	25	8,599	57	16,157	382,326

<sup>1</sup> Including applications pending

<sup>2</sup> Software and digital content, etc., handled in accordance with the university's Intellectual Property Policy and Invention Regulations.

#### **Collaborative Research**

Academic year (Apr. 1–Mar. 31)	Number of cases	Revenue (thousand yen)
2022	1,469	8,905,481
2021	1,460	7,196,734
2020	1,468	7,079,536
2019	1,415	6,678,149
2018	1,227	5,857,873
2017	1,150	5,910,914
2016	1,184	5,540,024
2015	1,115	7,831,464



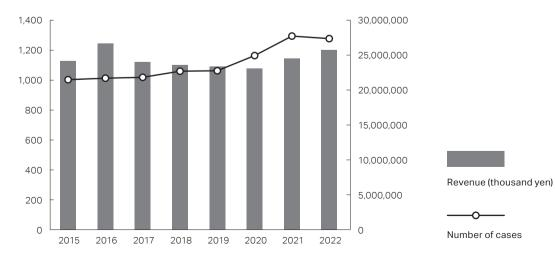


 $\mathbf{h}$ 

Number of cases

### Sponsored Research

Academic year (Apr. 1–Mar. 31)	Number of cases	Revenue (thousand yen)
2022	1,283	25,888,766
2021	1,300	24,672,967
2020	1,169	23,190,655
2019	1,067	23,451,728
2018	1,064	23,695,518
2017	1,023	24,167,273
2016	1,017	26,770,423
2015	1,007	24,296,814



### **University Facilities**

#### **Library Collection**

(As of Mar. 31, 2023)

	Ν	Number of books		Number of journals and periodicals		
	Japanese	International	Total	Japanese	International	Total
Main university library	755,412	249,146	1,004,558	14,025	6,844	20,869
Other university libraries and reference rooms	3,166,601	3,195,315	6,361,916	53,935	53,137	107,072
Combined total	3,922,013	3,444,461	7,366,474	67,960	59,981	127,941

#### **Kyoto University Hospital**

Academic year 2022 (Apr. 1-Mar. 31)

Number of beds <sup>1</sup>	Number of inpatients	Number of outpatients
1,141	281,032	625,362

1 (As of Apr. 1, 2023)

#### Number of Visitors to the Kyoto University Museum<sup>1</sup>

Academic year 2022 (Apr. 1-Mar. 31)

Paying visitors	Non-paying visitors	Total
6,586	11,965	18,551

<sup>1</sup> Admission is free of charge for high-school students and younger.

### Number of Visitors to the Seto Marine Biological Laboratory Aquarium

Academic year 2022 (Apr. 1-Mar. 31)

Paying visitors	Non-paying visitors	Total
87,639	20,526	108,165

### Academic Exchange Memoranda



MOU: Memorandum of Understanding / SEA: Student Exchange Agreement

SEA Country/Region Institution Year of conclusion Year of conclusion ASIA Bhutan Royal University of Bhutan 2013 Brunei University of Brunei Darussalam 2014 2015 Northwest University 1980 Wuhan University 1980 2007 Peking University 1983 2008 Tsinghua University 1998 2007 Fudan University 2002 2007 Zhejiang University 2003 2008 University of Science and Technology of China 2005 China Hong Kong University of Science and Technology 2005 2006 Nanjing University 2006 2007 Chinese University of Hong Kong 2007 University of Hong Kong 2007 Shanghai Jiao Tong University 2008 2008 Xi'an Jiaotong University 2008 2010 Nankai University 2014 Hong Kong Polytechnic University 2017 Banaras Hindu University 2015 2015 Indian Institute of Technology Bombay (IITB) 2015 Indian Institute of Technology Guwahati (IITG) 2016 2016 India Indian Institute of Technology Kanpur (IITK) 2016 -Indian Institute of Science 2017 -North-Eastern Hill University 2018 2016 Institut Teknologi Bandung 2006 University of Indonesia 2008 2015 Gadjah Mada University 2012 2016 Indonesia IPB University (formerly Bogor Agricultural University) 2013 Hasanuddin University 2014 University of Riau 2020 National Research and Innovation Agency (BRIN) 2022 -National University of Laos Laos University of Malaya 2008 2015 Universiti Teknologi Malaysia Malaysia 2016 2017 National University of Malaysia 2017 Mandalay Technological University 2013 Yangon Technological University 2013 Myanmar University of Yangon 2015 Yezin Agricultural University 2017 \_ Tribhuvan University 2015 Nepal Philippines University of the Philippines Kyungpook National University 1980 1996 Republic of Korea Seoul National University 1991 1997

Country/Region	Institution	MOU Year of conclusion	SEA Year of conclusior
	Yonsei University	1998	1999
	Korea University	2002	2006
Republic of Korea	Korea Advanced Institute of Science and Technology (KAIST)	2005	2017
	Pohang University of Science and Technology (POSTECH)	2007	2007
	Konkuk University	2012	-
	Ewha Womans University National University of Singapore	1999	1999
Singapore	Nanyang Technological University	-	2014
Sri Lanka	University of Peradeniya	2020	-
	National Taiwan University <sup>1</sup>	2005	2005
	National Tsing Hua University	2006	2007
Taiwan	National Cheng Kung University	2019	-
Taiwan	Academia Sinica	2019	-
	National Chung Hsing University	2020	-
	China Medical University	2022	-
	Kasetsart University	1984	2001
	Chulalongkorn University	2005	2006
	Thammasat University	2005	2006
hailand	Mahidol University	2014	-
	Chiang Mai University	2014	2014
	Asian Institute of Technology	2017	-
	National Science and Technology Development Agency	2018	-
	Vietnam National University, Hanoi	2007	2012
	Hue University	2007	2016
'iet Nam	Hanoi University of Science and Technology	2009	-
	University of Da Nang	2014	2016
	Vietnam Academy of Social Sciences	2020	-
	Can Tho University	2023	-
	OCEANIA	1001	0010
	University of Queensland	1981	2012
	University of Melbourne	1997	1997
	University of New South Wales	1998	1998
ustralia	University of Sydney	1999	1999
	Australian National University	2008	2008
	University of Adelaide	-	2018
	Charles Darwin University	1997	2020
ew Zealand	University of Auckland University of Otago	-	2016
	NORTH AMERICA		2010
	University of Toronto	1991	1997
	Bureau de coopération interuniversitaire (BCI)	1994	1998
	University of Waterloo	2003	2006
anada	McGill University	2014	2014
	University of British Columbia	2014	2015
	Concordia University	2014	2014
	Simon Fraser University	-	2020
	Wayne State University	1985	-
	Stanford University	1989	-
	University of California	1990	-
	New York University Tandon School of Engineering	1990	-
	Brown University	1992	-
	George Washington University	1998	2020
	Tufts University	1998	-
	University of Illinois at Urbana-Champaign	1999	-
	University of Pennsylvania	1999	-
	University of Hawaiʻi	2003	2005
	University of Michigan	2003	-
	University of Washington	2011	2011
aited Chates of	University of California, Davis	2011	-
nited States of merica	University of Wisconsin-Madison	-	2013
inchica	University of California, San Diego	2014	2020
	Olin College of Engineering	2014	-
	University of Notre Dame (du Lac)	2014	2016
	Massachusetts Institute of Technology	2015	-
	University of Texas at Austin	-	2015
	Rice University	2017	-
	University of Rochester	-	2018
	Arizona State University	-	2018
	University of California, Santa Cruz	-	2019
	University of Florida	2019	2022
	Northeastern University	-	2020
	University of Maryland, College Park	-	2020

Country/Region	Institution	MOU Year of conclusion	SEA Year of conclusion
-	LATIN AMERICA		
Brazil	University of São Paulo University of Guadalaiara	2014	2014 2006
Mexico	Instituto Tecnológico y de Estudios Superiores de Monterrey	1983	2008
Chile	University of Chile	-	2010
	EUROPE (Including newly independent states)	-	
Austria	University of Vienna1	1993	1997
Belgium	Université catholique de Louvain KU Leuven	1997	-
	Charles University	2020	2020
Czech Republic	Czech Academy of Sciences	2021	-
Denmark	Copenhagen Business School	-	2021
Finland	University of Helsinki	2011	2011
indita	Aalto University	-	2020
	Université Paris Cité Université de Strasbourg	1979	2015 2000
	Institut d'études politiques de Paris (Sciences Po)	-	2000
	École normale supérieure	2009	2003
	French National Center for Scientific Research (CNRS)	2013	-
	University of Bordeaux <sup>1</sup>	2014	2015
	Agropolis International	2014	-
	École des Hautes Études en Sciences Sociales (EHESS)	2015	-
rance	MINES ParisTech	2016	2016
	National Institute for Oriental Languages and Cultures (INALCO) École normale supérieure Paris-Saclay (formerly ENS Cachan)	2016	2016
	Université Paris-Saclay	2017	-
	École Polytechnique	-	2019
	Université Grenoble Alpes (UGA) <sup>2</sup>	2020	2020
	Sciences Po Grenoble (School of Political Studies of UGA)	-	2020
	Grenoble INP (Graduate schools of Engineering and Management of UGA)	-	2021
	Freie Universität Berlin	1984	1997
	University of Munich	1989	1998
	University of Bonn	1990	1998
	Heidelberg University	1990	1997
	Humboldt University of Berlin	1998	1999
	Technical University of Munich University of Göttingen	2006	2007 2011
	Karlsruhe Institute of Technology	2011	2011
ermany	University of Cologne	2013	2017
	RWTH Aachen University	2014	2014
	Technical University of Berlin	2016	2016
	Universität Hamburg <sup>1</sup>	2017	2017
	TU Dresden	2018	2018
	TU Dortmund University University of Stuttgart	2019	2020 2020
	Universität Westfälische Wilhelms Münster	-	2020
ungary	Eötvös Loránd University	-	2018
eland	University of Iceland	-	2016
eland	University College Dublin, UCD National University of Ireland	2014	2014
	University of Dublin, Trinity College Dublin	2014	2014
	University of Siena	1989	-
aly	University of Bologna Politecnico di Milano	1995 2014	- 2014
,	Ca' Foscari University of Venice	2014	2014
	Sapienza University of Rome	-	2020
uxembourg	University of Luxembourg	2016	2016
	Leiden University	1997	1997
	Utrecht University	1997	1997
etherlands	University of Groningen	2013	2014
	Wageningen University and Research Erasmus University Rotterdam	2018	2022 2019
	Maastricht University	-	2019
orway	Norwegian University of Science and Technology	2014	2014
oland	Jagiellonian University	2013	2017
lussia	Lomonosov Moscow State University	1987	-
	Saint Petersburg University	2013	2018
	Universitat de Barcelona	2014	2014
Spain	Universitat Autònoma de Barcelona	2017	2017
	Universidad Autónoma de Madrid University of Navarra	-	2019 2020

Country/Region	Institution	MOU Year of conclusion	SEA Year of conclusior
	Uppsala University	1997	1997
	Stockholm University	1997	1997
Sweden	Royal Institute of Technology (KTH)	2005	2005
	Lund University	2014	-
	Chalmers University of Technology	- 1989	2018
	Swiss Federal Institute of Technology (ETH Zurich)	1989	- 1999
Switzerland	University of Lausanne University of Zurich 1	2013	2014
Switzenanu	Ecole Polytechnique Fédérale de Lausanne (EPFL)	2013	2014
	University of Bern	-	2013
	National Technical University of Ukraine "Kyiv Polytechnic Institute"	2013	-
Jkraine	Taras Shevchenko National University of Kyiv	2010	_
	University of Sussex	1989	2016
	University of Oxford	1991	-
	University of Cambridge	1997	_
	University of Nottingham	1999	2018
	University of Edinburgh	2005	2018
	University of Sheffield	2005	2006
	University of Manchester	2006	2008
	University of Bristol	2008	2007
	Institute of Education University of London	2011	- 2012
		- 2011	2011
Inited Kingdom	Newcastle University		2011
Inited Kingdom	University of Glasgow	2013	
	King's College London (KCL)	2014	2014
	University of Birmingham	2015	2011
	University of Leeds	2016	2016
	University of Southampton	2017	2012
	University of Exeter	-	2018
	Durham University	-	2018
	University of Warwick	-	2018
	Queen Mary University of London	2020	2019
	University College London	-	2020
	University of York	-	2020
	MIDDLE EAST	1000	
srael	Tel Aviv University	1999	2006
Saudi Arabia	King Abdulaziz University (KAU)	2014	-
lurkey	Koç University	2011	2011
Botswana	AFRICA University of Botswana	2012	-
		2012	-
Democratic Republic of he Congo	University of Kinshasa	2015	-
	Egyptian Academy of Science, Research and Technology	2010	-
gypt	Egypt-Japan University of Science and Technology (E-JUST)	2012	-
thiopia	Addis Ababa University	2017	-
Shana	University of Ghana	2017	-
Guinea	University of Conakry	2013	-
/adagascar	University of Antananarivo	2019	-
lorocco	Mohammed V University of Rabat	2016	-
Sudan	University of Khartoum	2001	-
anzania	Sokoine University of Agriculture	2019	-
Jganda	Makerere University	2015	-
ambia	University of Zambia	2013	-
	OTHERS	2010	
	United Nations University	2005	-
	ASEAN University Network (AUN)	2009	-
	Japan International Cooperation Agency (JICA)	2000	-
	United Nations Educational, Scientific and Cultural Organization (UNESCO)	2010	-
	ASEAN+3 University Network (ASEAN+3 UNet)	2012	_
	ITER International Fusion Energy Organization	2012	-
	Center for International Forestry Research (CIFOR)	2014	-
	· · · · ·	2016	-
		1 2010	
	Food and Agriculture Organization of the United Nations (FAO)		
	United Nations Development Programme (UNDP)	2016	-
	United Nations Development Programme (UNDP) UNESCO Chairs	2016 2018	
	United Nations Development Programme (UNDP)	2016	

Many of Kyoto University's individual faculties, graduate schools, institutes, and centers also have direct cooperation and exchange agreements with a wide range of institutions abroad. Details are available online at: www.oc.kyoto-u.ac.jp/agreement/en/list

<sup>1</sup> Strategic Partners

Details are available online at: www.oc.kyoto-u.ac.jp/agreement/en/sp/

<sup>2</sup> The SEA does not include Sciences Po Grenoble-UGA, Grenoble INP-UGA, or ENSAG-UGA.

### **Double/Joint Degrees**

#### **Double Degrees**

(As of April 1, 2023)

Country/Region	University	Kyoto University graduate school	Degree
	University of Bordeaux	Energy Science	Doctoral
France	École des Hautes Études en Sciences Sociales	Letters	Doctoral
UK	University of Glasgow	Economics	Doctoral
Germany	Universität Hamburg	Management	Master's (Professional)
USA	Cornell University	Management	Master's (Professional)
	Tain altre I laireacite	Engineering	Master's
China	Tsinghua University	Global Environmental Studies	Master's
	Zhejiang University	Energy Science	Doctoral
	Institut Teknologi Bandung	Agriculture	Master's
Indonesia	Gadjah Mada University	Agriculture	Master's
Indonesia	IPB University (formerly	Agriculture	Master's
	Bogor Agricultural University)	Global Environmental Studies	Master's
Malaysia	University of Malaya	Energy Science	Master's
		Public Health, Medicine	Master's (Professional)
Taiwan	National Taiwan University	Management	Master's (Professional)
		Agriculture	Master's
	Kasetsart University	Agriculture	Master's
	Chulalanakorn University	Public Health, Medicine	Master's (Professional)
	Chulalongkorn University	Energy Science	Master's
Thailand		Public Health, Medicine	Master's (Professional)
mananu	Mahidol University	Agriculture	Master's
		Global Environmental Studies	Master's
	King Mongkut's University of Technology Thonburi	Energy Science	Master's

#### **Joint Degrees**

(As of April 1, 2023)

Country/Region	University	Kyoto University graduate school	Degree
Canada	McGill University	Medicine	Doctoral
Germany	Heidelberg University	Letters	Master's
UK	University of Glasgow	Economics (Jointly provided	Master's
Spain	University of Barcelona	by the three universities)	IVIDSLEI S

### **On-site Laboratories**

The pursuit of "a flexible and dynamic approach to knowledge creation" is one component of Kyoto University's strategy as a Designated National University. As part of those efforts, the university is implementing an initiative to establish locally-managed "On-site Laboratories" in cooperation with overseas partner universities and research institutions.

(As of June 1, 2023)

#### Kyoto University Research Center San Diego

Established by	The Graduate School of Medicine			
Partner institution	The University of California San Diego (UCSD), USA			
Location	San Diego, USA			
Functions	Joint research in the field of medicine, recruitment of international students, and expansion of collaboration with industrial partners			

#### IFOM-KU Joint Research Laboratory

Established by	The Graduate School of Medicine			
Partner institution	The AIRC Institute of Molecular Oncology (IFOM ETS), Italy			
Location	Kyoto, Japan			
Functions	Advanced cancer biology research, and training of graduate students and early-career researchers			

# Kyoto University-Tsinghua University Cooperative Research and Education Center for Environmental Technology

Established by	The Graduate School of Engineering The Graduate School of Global Environmental Studies (GSGES)			
Partner institution	Shenzhen International Graduate School, Tsinghua University, China			
Location	Shenzhen, China			
Functions	Research and education in environmental engineering fields, and internation double degree programs			

#### Kyoto University On-site Laboratory at Mahidol University for Educational and Research Collaboration in Environmental Studies

Established by	The Graduate School of Global Environmental Studies (GSGES)			
Co-organized by	The Graduate School of Engineering The Graduate School of Agriculture The Graduate School of Medicine			
Partner institution	Mahidol University, Thailand			
Location	Bangkok, Thailand			
Functions	Research to address environmental problems, recruitment of international students, expansion of international double degree programs, and possible development of an international joint degree program			

#### **Smart Materials Research Center**

Established by	The Institute for Integrated Cell-Material Sciences (iCeMS), Kyoto University Institute for Advanced Study (KUIAS)			
Partner institution	Vidyasirimedhi Institute of Science and Technology (VISTEC), Thailand			
Location	Rayong, Thailand			
Functions	Research in materials science fields, and training of graduate students and early- career researchers for active roles in international academia			

#### Kyoto University Shanghai Lab

Established by	The Institute for Chemical Research		
Partner institution	Fudan University, China		
Location	Shanghai, China		
Functions	Promotion of cutting-edge chemical research, expansion of international collaboration and equipment sharing, and exchange of human resources with partner institutions		

#### iPS Cell Research Center at Gladstone Institutes

Established by	The Center for iPS Cell Research and Application (CiRA)			
Partner institution	Gladstone Institutes, USA			
Location	San Francisco, USA			
Functions	Advanced research on iPS cells, training of early-career researchers, and recruitment of international students			

#### **Center for Integrated Biosystems**

Established by	The Institute for Integrated Cell-Material Sciences (iCeMS), Kyoto University Institute for Advanced Study (KUIAS)			
Partner institution	Academia Sinica, Taiwan			
Location	Taipei, Taiwan			
Functions	Advanced research in biomedical science fields, expansion of interdisciplinary collaboration, and recruitment of international researchers and students			

#### **Quantum Nano Medicine Research Center**

Established by	The Institute for Integrated Cell-Material Sciences (iCeMS), Kyoto University Institute for Advanced Study (KUIAS)			
Partner institution	The University of California Los Angeles (UCLA), USA			
Location	Kyoto, Japan			
Functions	Quantum nano-medicine research with a focus on cancer treatment applications, development of new research fields, and expansion of collaboration with UCLA and industrial partners			

#### Laboratory for Green Porous Materials

Established by	The Institute for Integrated Cell-Material Sciences (iCeMS), Kyoto University Institute for Advanced Study (KUIAS)			
Partner institution	The Institute of Materials Research and Engineering (IMRE), Agency for Science, Technology and Research (A*STAR), Singapore			
Location	Singapore			
Functions	Research on environmental catalysis using porous materials, the developmer new fields of study that contribute to the environment, and the promotion of cutt edge interdisciplinary research			

#### **Center for Integrated Data-Material Sciences (iDM)**

Established by	The Institute for Integrated Cell-Material Sciences (iCeMS), Kyoto University Institute for Advanced Study (KUIAS)			
Partner institution	The MacDiarmid Institute (MDI), New Zealand			
Location	Wellington, New Zealand			
Functions	Deepen research on material sciences using computational science and data science, and internationalize Kyoto University's research and education activities by enhancing collaboration with industry and local research institutions			

### **Overseas Offices and Facilities**

#### Kyoto University Overseas Offices

(As of April 1, 2023)

Name	Country/Region	City	Year established
Kyoto University European Center	Germany	Heidelberg	2014
Kyoto University ASEAN Center	Thailand	Bangkok	2014
Kyoto University North American Center (Kyoto University San Diego Liaison Office)	United States of America	Washington, DC (San Diego)	2018 (2017)
Kyoto University Africa Office	Ethiopia	Addis Ababa	2018

#### **Departmental Overseas Offices and Facilities**

(As of April 1, 2023)

Affiliation	Name	Country/Region	City	Year established
	Satellite Office at Chulalongkorn University	Thailand	Bangkok	2004
Graduate School of Science	Research Base for Biodiversity of African Tropical Forest	ThailandBangkokpicalGabonLibrevillePeruIcaPeruIcaoUnited States of AmericaSan Diegoor forChinaShenzhenvIndonesiaBandungreasMalaysiaKuala LumpurtThailandKhon KaenrtThailandBangkokIndonesiaBangkokIndonesiaBogorIndonesiaBogorIndonesiaBogorIndonesiaMakassarManarYangon, YezirCambodiaPhnom PenhEthiopiaAddis Ababa, JinkaKenyaNairobiZambiaLusaka	Libreville	2009
Astronomical Observatory, Graduate School of Science	CHAIN Peru Station	Peru	lca	2010
Graduate School of Medicine	Kyoto University Research Center San Diego		San Diego	2019
Graduate School of Engineering/ Graduate School of Global Environmental Studies	Kyoto University-Tsinghua University Cooperative Research and Education Center for Environmental Technology	China	Shenzhen	2005
Graduate School of Engineering	Global Center of Excellence Kyoto University - Institut Teknologi Bandung for GCOE Joint Research and Education Center	Indonesia	Bandung	2008
	Kyoto University-University of Malaya Overseas Base in Malaysia for Education and Research	Malaysia	Kuala Lumpur	2010
	Khon Kaen Research Office of the Graduate School of Agriculture, Kyoto University	Thailand	Khon Kaen	1996
	Kyoto University Research Office at Kasetsart University	Thailand	Bangkok	2014
Graduate School of Agriculture	Overseas Office of Graduate School of Agriculture, Kyoto University at NTU	Taiwan	Taipei	2015
	JASTIP Bioresource & Biodiversity Joint Laboratory	Indonesia	Bogor	2015
Graduate School of Agriculture/Graduate School of Global Environmental Studies	Kyoto University Satellite Office at Bogor Agricultural University	Indonesia	Bogor	2015
	Laos Field Station	Laos	Vientiane	2002
Graduate School of Asian and	Makassar Field Station	Indonesia	Makassar	2003
African Area Studies/Center for Southeast Asian Studies	Myanmar Field Station	Myanmar	Yangon, Yezin	2003
	Cambodia Field Station	Cambodia	Phnom Penh	2010
	Ethiopia Field Station	Ethiopia	Addis Ababa, Jinka	2003
	Cameroon Field Station	Cameroon	Yaounde	2003
	Nairobi Field Station	Kenya	Nairobi	2003
	Zambia Field Station	Zambia	Lusaka	2003
Graduate School of Asian and	Tanzania Field Station	Tanzania	Dar es Salaam	2003
African Area Studies/Center for African Area Studies	Namibia Field Station	Namibia	Windhoek	2008
	Niger Field Station	Niger	Niamey	2012
	Madagascar Field Station of Kyoto University	Republic of Madagascar	Antananarivo	2021
	Guinea Field Station	Republic of Guinea	Bossou	2023

Affiliation	Name	Country/Region	City	Year establishe
	Hue Kyoto University GSGES Office	Viet Nam	Hue	2006
	Hanoi Kyoto University GSGES Office	Viet Nam	Hanoi	2008
Graduate School of Global Environmental Studies	Mahidol Kyoto University GSGES Office (Kyoto University On-Site Laboratory at Mahidol University for Educational and Research Collaboration in Environmental Studies)	Control <t< td=""><td>2016</td></t<>	2016	
Graduate School of Global Environmental Studies/Graduate School of Engineering	Danang Kyoto University GSGES Office	Viet Nam	Da Nang	2006
Institute for Chemical Research	Kyoto University Shanghai Lab	China	Shanghai	2019
	Thai Research Station Collaborative Research Laboratory	Thailand	Pathum Thani	2003
Institute of Advanced Energy	JASTIP Energy & Environment Joint Laboratory	Thailand	Pathum Thani	2016
	JASTIP Energy & Environment Joint Laboratory	Thailand	HueHueHanoiBangkokDa NangDa NangDa NangPathum ThaniPathum ThaniBangkokBukittinggiBogorKuala LumpurHo Chi MinhBangkokJakartaLimaPathum ThaniBogorKuala LumpurHo Chi MinhBangkokJakartaLimaPathum ThaniBangkokJakartaLimaPathum ThaniBangkokJakartaLimaPathum ThaniBangkokJakartaLimaPathum ThaniBangkokJakartaLimaPathum ThaniBangkokJakartaLimaPathum ThaniBangkokJakartaLimaPathum ThaniBangkokJakartaLimaPathum ThaniBangkokJakartaLimaPathum ThaniBangkokJakartaLimaPathum ThaniBangkokJakartaBangkokJakartaLimaPathum ThaniBangkokJakartaJakartaBangkokJakartaBangkokBangkokBangkokJakartaBangkokJakartaJakartaHora <td>2016</td>	2016
	Equatorial Atmosphere Radar	Indonesia	Bukittinggi	2001
Research Institute for Sustainable	University for Educational and Research Collaboration in Environmental Studies)InaliandeDanang Kyoto University GSGES OfficeViet NamKyoto University Shanghai LabChinaThai Research Station Collaborative Research LaboratoryThailandJASTIP Energy & Environment Joint LaboratoryThailandJASTIP Energy & Environment Joint LaboratoryThailandEquatorial Atmosphere RadarIndonesiaRISH-RDUB Satellite OfficeIndonesiaARN Joint Laboratory/JASTIP Bioresources & Biodiversity Joint LaboratoryIndonesiaJASTIP Disaster Prevention Joint LaboratoryViet NamBangkok Liaison OfficeThailandJASTIP HeadquartersThailandJASTIP HeadquartersThailandJASTIP HeadquartersThailandInStrip Disester Project on Bonobos in the Luo ReserveDemocrati Republic o the CongoKalinzu Forest Research Project by the Wildlife Research CenterUgandaAfrican Anthropological and Biological Field Research CenterTanzaniaUgalla Wildlife Research StationTanzaniaDanagkok Liaison StationTanzaniaDemocratiDemocratiiResearch CenterDemocratiiResearch CenterTanzaniaDemocratiDemocratiiResearch StationTanzaniaDemocratiiDemocratiiDemocratiiDemocratiiDemocratiiDemocratiiDemocratiiDemocratiiDemocratiiDemocratiiDemocratiiDemocratii	Indonesia	Bogor	2004
Humanosphere		Indonesia	Bogor	2016
Disaster Prevention Research	JASTIP Disaster Prevention Joint Laboratory	Malaysia	Kuala Lumpur	2016
Institute	JASTIP Disaster Prevention Joint Laboratory	Viet Nam	Ho Chi Minh	2016
	Bangkok Liaison Office	Thailand	HueHanoiHanoiBangkokDa NangShanghaiPathum ThaniBangkokBukittinggiBogorBogorBogorKuala LumpurHo Chi MinhBangkokJakartaLimaPathum ThaniiSan FranciscoKigomaDjoluBushenyiArushaUgallaAccraDar es SalaamMbaliViana do CasteloEstado de AmazonasKampalaRayongTaipeiTaipeiSingaporeWellingtonShenzhen	1963
	Jakarta Liaison Office	Indonesia	Jakarta	1970
Center for Southeast Asian Studies	CSEAS Lima Office	Peru	Lima	2006
	JASTIP Headquarters	Thailand	HanoiHanoiHanoiBangkokDa NangShanghaiPathum ThaniBangkokBangkokBukittinggiBogorKuala LumpurHo Chi MinhBangkokJakartaLimaPathum ThaniBangkokJakarta	2016
Center for iPS Cell Research and Application	iPS Cell Research Center at Gladstone Institutes		San Francisco	2019
	Kyoto University African Ape Expedition	Tanzania	Ho Chi Minh Bangkok Jakarta Lima Pathum Thani San Francisco Kigoma Djolu	1965
	Research Project on Bonobos in the Luo Reserve	Republic of	Djolu	1973
		Uganda	Bushenyi	1997
		Tanzania	Arusha	2006
	Ugalla Wildlife Research Station	Tanzania	Ugalla	2008
Wildlife Research Center	Ghana Research Station	Ghana	Accra	2009
	Tanzania Research Station	Tanzania	Dar es Salaam	2014
	DR Congo Research Station	Republic of	Mbali	2016
	Portugal Research Station	Portugal	Viana do Castelo	2016
	Kuieiras Research Station		Estado de	2018
	Center for Advanced Genomic Field Science	Uganda	HueIHanoiIHanoiIHanoiIBangkokIDa NangIShanghaiIPathum ThaniIBangkokIBukittinggiIBogorIBogorIHo Chi MinhIBangkokIDa NangIBukittinggiIBogorIBangkokIBangkokIBogorIHo Chi MinhIBangkokIJakartaILimaIPathum ThaniISan FranciscoIKigomaIDjoluIBushenyiIArushaIUgallaIAccraIDar es SalaamIMbaliIViana do CasteloIEstado deIAmazonasIKampalaIRayongITaipeiISingaporeIWellingtonIShenzhenI	2019
	Smart Materials Research Center			2018
	Center for Integrated Biosystems		· · · · · · · · · · · · · · · · · · ·	2019
	iCeMS Taiwan Office			2019
	Laboratory for Green Porous Materials			2020
Institute for Advanced Study	Center for Integrated Data-Material Sciences	- · ·		2021
	SUSTech-Kyoto University Advanced Energy Materials Joint Innovation Laboratory			2021
	(SKAEM-JIL)			

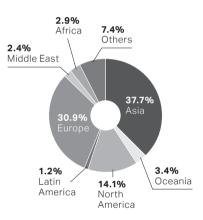
### **Researchers from Abroad**

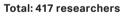
Country/Region	Number of researchers
ASIA (15	7)
Bangladesh	2
Cambodia	1
China	65
India	21
Indonesia	9
Malaysia	1
Mongolia	1
Pakistan	2
Philippines	4
Republic of Korea	19
Singapore	6
Taiwan Thailand	12
Viet Nam	4
OCEANIA	
Australia	11
New Zealand	3
NORTH AMER	ICA (59)
Canada	15
United States of America	44
LATIN AMER	CA (5)
Brazil	2
Mexico	3
EUROPE <sup>1</sup> (	
Austria	5
Belgium	1
Croatia	1
Czech Republic	2
France	31
Germany	27
Hungary Ireland	1
Italy	7
Netherlands	4
North Macedonia	1
Norway	2
Portugal	3
Romania	1
Russia	2
Spain	7
Spain Sweden	7

Academic year 2021 (Apr. 1-Mar. 31)

Country/Region	Number of researchers			
MIDDLE EAS	ST (10)			
Iran	6			
Saudi Arabia	1			
Turkey	3			
AFRICA (	12)			
Cameroon	1			
Egypt	9			
Ethiopia	1			
Kenya	1			
OTHERS (	31)			
Others	31			
Total	417			

<sup>1</sup> Including newly independent states





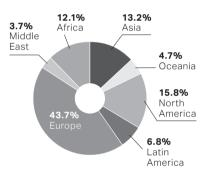
### **Researchers going Abroad**

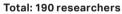
Country/Region	Number of researchers
ASIA (28	5)
China	3
Indonesia	3
Laos	1
Malaysia	2
Maldives	4
Republic of Korea	2
Singapore	2
Taiwan	1
Thailand	6
Viet Nam	1
OCEANIA	(9)
Australia	7
New Zealand	2
NORTH AMER	ICA (30)
Canada	3
United States of America	27
LATIN AMERI	CA (13)
Bolivia	1
Brazil	1
Chile	1
Colombia	1
Mexico	9
EUROPE <sup>1</sup>	(83)
Austria	4
Belgium	1
Czech Republic	1
Finland	1
France	22
Germany	19
ltaly	9
Kyrgyz	2
Netherlands	2
Norway	1
Portugal	2
Russia	2
Spain	3
Switzerland	4
United Kingdom	8
Uzbekistan	2
MIDDLE EAS	ST (7)
Jordan	2
Saudi Arabia	1
Turkey	4

Academic year 2021 (Apr. 1-Mar. 31)

Country/Region	Number of researchers
AFRICA (2	23)
Cameroon	5
Egypt	1
Ethiopia	2
Ghana	2
Madagascar	3
Malawi	3
Niger	2
Tanzania	1
Uganda	4
Total	190

<sup>1</sup> Including newly independent states





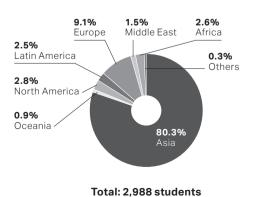
### **Students from Abroad**

(As of May 1, 2023)

Country/Region ackatesInstrange tracember backatesMaterial courseProfession course backatesInstrange tracember backatesInstrange trange<		Undera	raduates		Graduate	e students		Others <sup>1</sup>	or way 1, 2020)
BandardamIn <t< th=""><th>Country/Region</th><th>Under-</th><th>Non-regular</th><th>course</th><th>Doctoral course</th><th>Professional</th><th></th><th>Non-regular</th><th>Total</th></t<>	Country/Region	Under-	Non-regular	course	Doctoral course	Professional		Non-regular	Total
Butanian ButanianImage<	Dangladaah		1	ASIA (2,399			1		0
BruneImage <th< td=""><td></td><td></td><td>1</td><td>1</td><td>/</td><td></td><td></td><td></td><td></td></th<>			1	1	/				
Cambooling111112111				1	1				
chinapp		1		2			2	1	
Indonesia LagaInd <t< td=""><td></td><td>-</td><td>60</td><td></td><td></td><td>71</td><td></td><td></td><td></td></t<>		-	60			71			
LaosNomeN									
Malaysian681521739MangoliaS12734333133333334343434343586358636<	Indonesia	16	1	28	56	3	10	3	117
Madives <t< td=""><td>Laos</td><td></td><td></td><td></td><td></td><td></td><td></td><td></td><td>3</td></t<>	Laos								3
MorganiaS.127MM		6				2	1	7	
Myannar Mspal92714116Mspal1133311113Pakitan317360312113Bruinpines3173760351211212Bruinpine414111<									
Nogal Paistanres <th< td=""><td></td><td>-</td><td></td><td></td><td></td><td>-</td><td>-</td><td></td><td></td></th<>		-				-	-		
PaistanImageImageImageImageImageImageImageImageImageBriphipoines3Image3ImageImageImageImageImageImageSn Lanka3ImageImageImageImageImageImageImageImageSn Lanka3ImageImageImageImageImageImageImageImageThanka11ImageImageImageImageImageImageImageImageThankaImageImageImageImageImageImageImageImageImageThankaImageImageImageImageImageImageImageImageImageImageImageMaterialImage	-	9	2	/		1	2	1	
Philippines94122Propublic Orkone42737603581162Singapore41412315Sinlarka31412315Sinlarka319772588863126Tabland1115274438266666Timal-ceste182711340VertNam6182711340OCEANIACY311340Coenciste312113North Anstrain1231133North Anstrain1231133North Anstrain1231133North Anstrain11331113Sanoa112431113Sanoa112431113Sanoa12431113Onthe Sanoa1213113Colspan=1121<	· · ·			2		1	1		
Perpulsic of Korea         42         7         37         60         3         5         8         162           Singapore         4         1         4         1         2         3         3           Sintanka         3         -         3         5         1         2         3         15           Sintanka         3         -         3         5         1         2         3         126           Thaland         11         15         27         4         3         6         66           Thanka         1         8         20         1         1         3         40           Timarkasi         -         2         3         2         8         5         6         9         1		2					1	1	
Singapre4141231511214Taiwan19725588663126Tailand11152744366666Timor-Leato118201111340Viet Nam61820111340Australia11340New Zealand233111340Samoa11340New Zealand11340Samoa1134011 <th< td=""><td></td><td></td><td>7</td><td></td><td></td><td></td><td>5</td><td></td><td></td></th<>			7				5		
Spit Lanka         3         3         5         1         2         1         1           Tawan         10         7         25         58         8         6         3         128           Thaland         11         15         27         4         3         6         56           ThanoLeate         1         8         20         1         1         5         4           ThanoLeate         6         1         8         20         1         1         5         4           Thereate         0         1         8         20         1         1         5         4           Awaralia         0         2         3         1         2         8         5 </td <td></td> <td>-</td> <td></td> <td></td> <td></td> <td></td> <td>5</td> <td></td> <td></td>		-					5		
Takan19725588663126Tholand111527443666Timor-Leate11820111330Vet Nam6182011133011330113301133011133011133011 <td></td> <td></td> <td></td> <td></td> <td></td> <td></td> <td>2</td> <td>Ŭ,</td> <td></td>							2	Ŭ,	
Thaiand         11         15         27         4         3         66         66           Timor-Leste         1         1         1         1         1         3         60           Werkham         6         1         8         20         1         1         3         60           Australia         0         0         3         1         1         1         3         60           Fiji         0         2         3         2         1         1         1         3         60         4           New Zaland         0         1			7					3	
Timor.LesiteImage <thimage< th="">Image<td></td><td></td><td></td><td></td><td></td><td></td><td></td><td></td><td></td></thimage<>									
OCCANIA (27)         OCCANIA (27)<									
Australia         Image         2         3         2         8         15           Fiji         Image         3         1         Image         2         3           New Guinea         Image         Image <thimage< th="">         Image         Image</thimage<>	Viet Nam	6	1	8	20	1	1	3	40
Fig         Image         Main         Main <th< td=""><td></td><td></td><td></td><td>OCEANIA (2</td><td>7)</td><td></td><td></td><td></td><td></td></th<>				OCEANIA (2	7)				
New Zealand         Image Sealand         Image Sealand <thimage sealand<="" th="">         Image Seala</thimage>	Australia					2		8	15
Papean New Guinea         Image Mem Guinea <thimage guinea<="" mem="" th=""> <thimage <="" guinea<="" mem="" td=""><td></td><td></td><td></td><td>3</td><td></td><td></td><td></td><td></td><td></td></thimage></thimage>				3					
Samoa         Image: Solomon         Image: Solomon </td <td></td> <td></td> <td></td> <td></td> <td>1</td> <td></td> <td></td> <td></td> <td></td>					1				
Solomon         1         1         1         1         3           NORTH AMERICA (63)         NORTH AMERICA (63)         NORTH AMERICA (74)         3         10         27           United States of America         2         4         8         15         6         9         12         56           Argentine         2         4         8         15         6         9         12         56           Beize         2         4         8         15         6         9         12         25           Argentine         2         2         4         9         2         2         2         11         3           Beize         2         2         4         9         2         2         2         11         3           Colombia         1         4         5         1         10         10         10           Colombia         1         4         5         1	· ·							1	
NORTHAMERICA (0.83)           Canada         1         2         11         3         10         27           United States of America         2         4         8         15         6         9         12         56           Argentine         2         4         8         15         6         9         12         56           Argentine         2         2         4         9         2         2         2         1         3           Belize         1         4         5         7         7         7         7           Colombia         1         4         5         7         10         1         2         2         2         11         2         11         1							-	-	
Canada         1         2         11         3         10         27           United States of America         2         4         8         15         6         9         12         56           Argentine          2         1         2         1         3         10         27           Brazil         2         2         4         9         2         2         2         1           Chile         2         2         4         9         2         2         2         1           Colombia         1         4         5          7         10         1	Solomon						1	1	3
United States of America         2         4         8         15         6         9         12         56           Argentine         LATIN AMERICA (74)         3         3         6         9         2         1         1         1         1         1         1         1         2         2         1         1         1         2         3         2         2         1         3         1	Canada	1	N			1	2	10	07
Argentine         LATIN AMERICA (74)           Argentine         2         1         1         3           Belize         1         1         1         3           Brazil         2         2         4         9         2         2         2           Colombia         1         4         2         7         <			4			6			
ArgentineImage: state of the sta	onited States of America	2				0	5	12	50
Belize         Image: Market Mark	Argentine							1	3
Brazil         2         2         4         9         2         2         21           Chile         1         4         5         7         7           Colombia         1         4         5         10         10           Costa Rica         1         1         1         1         10           Cota Rica         1         1         1         1         1         1           Cuba         1	-								
Colombia         1         4         5         1         10           Cota Rica         1         1         1         1         1         1           Cuba         1         1         1         1         2         1         2           Dominican Republic         1         1         1         1         2         1         2           Jamaica         1         2         6         1         1         10         2           Mexico         2         6         1         1         10         2         9           Uruguay         2         1         3         1         2         9         1           Venezuela         3         1         2         9         1         4         4           Venezuela         1         1         1         1         4         3         1         1         4           Armenia         1         1         1         1         3         3         3         3         3         3         3         3         3         3         3         3         3         3         3         3         3         3		2	2	4			2	2	
Costa Rica         Image: Marking and Marking	Chile			1	4				7
CubaImage and the set of the s			1	4	5				10
Dominican Republic         1         1         1         1         1         1         1         1         1         1         1         1         1         1         1         1         1         1         2         1         2         1         2         1         1         1         2         1         1         1         2         9           Mexico         2         1         3         1         2         9         1	Costa Rica				1				
El Salvador         1         1         2         1         2           Jamaica         -         2         6         1         1         10           Peru         2         1         3         1         2         9           Uruguay         2         1         3         1         2         9           Uruguay         -         1         3         1         2         9           Vruguay         -         3         -         1         1         1           Venezuela         -         3         -         1         1         1           Austria         -         1         1         1         3         3         3           Belarus         -         1         1         1         1         3					1		1		
Jamaica         Image: constraint of the synthesis of the s	· · · · · · · · · · · · · · · · · · ·		1						
Mexico         Image: marked state				1				1	
Peru         2         1         3         1         2         9           Uruguay         1         1         1         1         1         1         1         1           Venezuela         3         1         1         1         1         1         1         1           Armenia         EUROPE (Including newly independent states) (272)         2         2         2         2         2         2         3									
Uruguay         Image: Constraint of the synthesis of the s		-							
Venezuela         3         1         4           EUROPE (Including newly independent states) (272)           Armenia         2         2         2           Austria         1         1         1         3           Azerbaijan         1         1         1         3           Belarus         1         1         1         3           Bulgaria         1         1         2         3           Denmark         1         1         2         1           France         4         2         6         1         1         4           Georgia         2         1         1         4         7         1         4           Greace         1         1         1         4         7         1         4         7           Independent States         1         1         1         4         7         1		2		1			1	2	
EUROPE (Including newly independent states) (272)           Armenia         2         2         2           Austria         1         1         1         1         3           Azerbaijan         1         1         1         1         3           Belarus         1         1         1         1         1         1           Belgium         1         1         1         9         11         1           Bulgaria         1         1         1         9         11         1           Bulgaria         1         1         1         2         3         3         1				3	1			1	
Armenia         Image: style		I	JROPE (Includi		endent states	(272)	l		
Austria       1       1       1       1       1       3         Azerbaijan       1       1       1       1       1       3         Belarus       -       -       -       1       1       1         Belgium       -       1       1       1       1       1       1         Bulgaria       -       1       1       9       11       1	Armenia						2		2
Azerbaijan         1         1         1         1         1         1         3           Belarus         -         -         -         -         1         1         1           Belgium         -         1         1         1         9         -         11           Bulgaria         -         -         1         1         9         2         3           Denmark         -         1         1         -         1         4         7           Finland         1         -         1         19         10         42           Georgia         -         2         1         1         4         7           Greace         -         2         1         10         42         4         2         6         1         19         10         42           Georgia         -         2         1         -         1         4         4         2         6         1         10         4         4         2         6         1         1         4         4         2         1         1         1         1         1         1         1 <td< td=""><td></td><td></td><td></td><td>1</td><td>1</td><td></td><td></td><td></td><td></td></td<>				1	1				
Belarus         Image: scalar sca			1						
Bulgaria         Image: scale scal	Belarus							1	1
Denmark         Image: scale				1	1		9		
Finland         1         1         1         4         7           France         4         2         6         1         19         10         42           Georgia         2         1         19         10         42           Germany         3         6         4         16         12         41           Greece         1         1         1         1         2         1         12         41           Hungary         1         1         1         1         2         3         3         3         3         3         4         3         3         4         3         4         3         4         4         4         4         4         4         4         4         4         4         4         4         4         4         4         4         4         4         4         3         5         4         1<						1		2	
France         4         2         6         1         19         10         42           Georgia         2         1         2         1         1         4           Germany         3         6         4         16         12         41           Greece         1         1         1         16         12         41           Hungary         1         1         1         1         2         3           Iceland         1         1         1         2         3           Ireland         1         1         1         1         1           Kosovo         1         1         1         1         4           Kyrgyz Republic         1         1         1         1         1           Latvia         1         1         1         1         1         1									
Georgia         Image: constraint of the system         Image: constraint of the s		1							
Germany         3         6         4         16         12         41           Greece         1         1         1         1         2         2           Hungary         1         1         1         1         1         2         2           Iceland         1         1         1         1         2         3           Ireland         1         1         1         2         3           Italy         2         1         6         1         10           Kazakhstan         1         1         1         4         4           Kosovo         1         1         1         1         1         1           Kyrgyz Republic         1         1         1         1         1         1           Latvia         1         1         1         1         1         1         1			4			1	19		
Greece         1         1         1         1         2           Hungary         1         1         1         1         2         3           Iceland         1         1         1         2         3           Ireland         2         1         1         1         1           Italy         2         1         6         1         10           Kazakhstan         1         1         1         4         4           Kosovo         1         1         1         1         1           Latvia         1         1         1         1         1         1			2				10		
Hungary         I         1         I         1         1         2         3           Iceland			3				16	12	
Iceland         Iceland         1         2         3           Ireland         Image: Constraint of the system of the					1			1	
Ireland         Image: scale						1			
Italy         2         1         6         1         10           Kazakhstan         1         1         1         1         4           Kosovo         1         1         1         1         1         4           Kyrgyz Republic         1         1         1         1         1         1         1           Latvia         1						1			
Kazakhstan         1         1         1         4           Kosovo            1         1         1         1           Kyrgyz Republic            1         1         1         1           Latvia             1         1         1         1				2	1		6		
Kosovo         1         1           Kyrgyz Republic         1         1         1           Latvia         1         1         1         1		1				1			
Kyrgyz Republic         1         1         1           Latvia         I								1	
Latvia 1 1 1					1				1
Lithuania 1 1	Latvia						1		
	Lithuania				1				1

	Underg	raduates		Graduate	e students		Others <sup>1</sup>	
Country/Region	Under-	Non-regular	Master's	Doctoral	Professional	Non-regular	Non-regular	Total
	graduates	students	course	course	course	students	students	
Luxembourg				1			1	2
Netherlands		1	1			3	5	10
Norway			1			1		2
Poland		1		1			3	5
Portugal			1	5				6
Romania		1		1			2	4
Russia			4	7		1	3	15
Spain		2		6		1	4	13
Sweden		1		1		4		6
Switzerland		1	1	1		6	2	11
Ukraine				1	1	-	14	16
United Kingdom	1	1	3	5		1	22	33
Uzbekistan				3	2			5
0250motuli			MIDDLE EAST		2			0
Iran	1	1	3	9		1	1	15
Iran			3	2			1	2
							1	
Israel				1				2
Jordan						1	1	2
Kuwait		-		1				1
Lebanon		1		2				3
Oman			1	1	1	1		4
Saudi Arabia				1				1
Syria			2	2				4
Turkey			3	2	1	1	4	11
Yemen							1	1
			AFRICA (77					
Algeria				3				3
Benin				1				1
Botswana				1				1
Cameroon				2				2
Egypt		1	4	12	1		2	20
Ethiopia				4		1		5
Gabon							1	1
Kenya		1	5	6				12
Madagascar				1		1	1	3
Malawi				3		1		4
Morocco			1	2			1	4
Mozambique			1	1				2
Nigeria			1	2		1		4
Republic of South Africa				2				2
Rwanda			2	-				2
Sudan			2	1				1
Tanzania			1	2				3
Tunisia			1	2				3
Uganda			2	1				3
Zimbabwe			2	1				3 1
ZIIIID9DW6		l	OTHERS (10		1	l		1
Othere							2	10
Others			1	1		5	3	10
Total	223	108	803	1,264	122	235	233	2,988

<sup>1</sup> Research centers and other academic facilities



KYOTO UNIVERSITY Facts and Figures 2023–2024 19

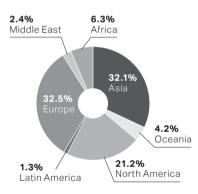
# **Students going Abroad**

Academic year 2022 (Apr. 1-Mar. 31)

	Under-	Master's	Doctoral	Professional	Non-regular	_
Country/Region	graduates	course	course	course	students	Total
	ASIA (511)			-		
Bangladesh			2			2
Bhutan	1	2	5			5
Cambodia China	1	3	6			10 14
India	2	3	15			20
Indonesia	7	10	41		1	59
Laos	,	10	14			14
Malaysia	3	16	22			41
Maldives		1				1
Mongolia		1	1			2
Myanmar			2			2
Nepal	1	1	11			13
Pakistan			1			1
Philippines	3	1	8			12
Republic of Korea	17	13	25	1		56
Singapore	2	27	23	1		53
Sri Lanka			6			6
Taiwan	24	14	36	1		75
Thailand	16	25	41	1	1	84
Viet Nam	11	12	17		1	41
	OCEANIA (6	1				
Australia	15	16	19			50
Fiji	-	2	2			4
New Zealand	3	5	2			10
Palau			1			1
Samoa	IORTH AMERICA	(007)	2			2
			22	1		47
Canada United States of America	16	9 72	22 153	3	5	47 290
	LATIN AMERICA		155	3	5	290
Argentine		A (20)	3	1		3
Brazil			3			3
Chile			1			1
Colombia			2			2
Costa Rica			1			1
Cuba	-	1				1
Mexico		3	4			7
Panama		1				1
Peru		1				1
EUROPE (Includ	ling newly indep	endent states	s) (517)			
Austria	19	7	6	1		33
Azerbaijan		1	1			2
Belgium	1	6	7	1		15
Bulgaria		1				1
Croatia		2				2
Czech Republic		5	2			7
Denmark		1	2			3
Finland	2	3	6			11
France	5	16	28	2	3	54
Germany	18	31	43	2		94
Greece		2	7			9
Hungary			4			4
Iceland	-		2			2
Ireland	2	-	3			5
Italy	2	5	10			17
Kyrgyz Republic	1		4			5
Lithuania			1			1
Luxembourg	1		1			1
Malta	1	0	01			1
Netherlands Norway	6	9	21 9			36 12
Poland						
Poland Portugal	1	3	5			9
		1	2			9
Romania Russia	1	1	2			
Spain	1 2	11	26			1 20
Sweden	6	11 5	26			39 21
Switzerland	1	13	10			21
United Kingdom	20	27	40			87
Uzbekistan	20	1	3			4
0250motdii		1 '	1 5	1		

Country/Region	Under- graduates	Master's course	Doctoral course	Professional course	Non-regular students	Total
	MIDDLE EAST	(38)				
Iran			2			2
Israel	1	3	2			6
Oman		1	7			8
Saudi Arabia			2			2
Turkey		3	7	1		11
United Arab Emirates		3	6			9
	AFRICA (101	)				
Benin			1			1
Botswana			4			4
Cameroon		1	7			8
Democratic Republic of the Congo			1			1
Egypt		1	4			5
Ethiopia		1	11			12
Gabon			1			1
Ghana			3			3
Kenya			9			9
Madagascar		6	8			14
Malawi			4			4
Могоссо			3			3
Mozambique		1	1			2
Namibia			2			2
Niger			2			2
Republic of South Africa		1	4			5
Senegal			2			2
Sudan			1			1
Tanzania		4	9			13
Uganda		2	4	1		7
Zambia			1			1
Zimbabwe			1			1
Total	269	423	873	15	11	1,591

In the 2022 academic year, overseas travel increased compared to the previous year, as restrictions on international travel imposed due to the COVID-19 pandemic were eased.



#### Total: 1,591 students



www.kyoto-u.ac.jp/en

#### CONTACT

#### **International Affairs Division**

Address: Yoshida-honmachi, Sakyo-ku, Kyoto 606-8501 Email: ipromo@mail2.adm.kyoto-u.ac.jp www.oc.kyoto-u.ac.jp/en

#### International Education and Student Mobility Division

Address: Yoshida-honmachi, Sakyo-ku, Kyoto 606-8501 Email: studyku@mail2.adm.kyoto-u.ac.jp www.kyoto-u.ac.jp/en/education-campus