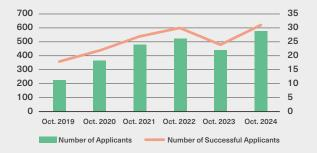
Kyoto iUP

The Kyoto University International Undergraduate Program (Kyoto iUP) is a 4.5-year international scholarship program comprising a six-month preparatory course and four years of undergraduate study. Graduating students are awarded a bachelor's degree in their chosen major. No Japanese language proficiency is required at the outset, as the program provides an intensive Japanese language component. Admission and tuition fees are exempted, and students receive a monthly merit-based scholarship of up to JPY 120,000.

In the first two years of the program (following the six-month preparatory course), students study liberal arts and sciences courses and fundamental courses in their field of specialization. Classes are taught in English and/or Japanese and are also attended by Japanese undergraduate students. The final two years of the program focus on specific subjects in the students' majors, which are taught mainly or exclusively in Japanese.



Number of Kyoto iUP Applicants



To date, 94 students from 19 countries/regions have been enrolled in the course (in the period Oct. 2018–Oct. 2023).

Amgen Scholars Program



The Amgen Scholars Program is a short summer program that provides scholarships for undergraduate international students to engage in diverse cutting-edge science research at leading academic institutions, including Kyoto University. The program aims to foster the next generation of innovators by providing increased opportunities for students pursuing careers in science.

https://www.kyoto-u.ac.jp/en/education-campus/education-and-admissions/non-degree-programs/short-term-international-students



Overseas Field Seminars

Overseas Field Seminars provide students with the opportunity to engage in hands-on training overseas under the close guidance of faculty members, and to learn about the history, geography, and culture of the destination country or region.



Double/Joint Degrees

Double Degrees

-			A3 01 April 1, 20	
Country/Region	University	Kyoto University graduate school	Degree	
France	University of Bordeaux	Energy Science	Doctoral	
Flance	École des Hautes Études en Sciences Sociales	Letters	Doctoral	
UK	University of Glasgow	Economics	Doctoral	
Germany	Universität Hamburg	Management	Master's (Professional)	
USA	Cornell University	Management	Master's (Professional)	
	Tringhas University	Engineering	Master's	
China	Tsinghua University	Global Environmental Studies	Master's	
	Zhejiang University	Energy Science	Doctoral	
	Institut Teknologi Bandung	Agriculture	Master's	
	Gadjah Mada University	Agriculture	Master's	
Indonesia	IDD Liniversity (formerly Deger Agriculture) Liniversity)	Agriculture	Master's	
	IPB University (formerly Bogor Agricultural University)	Global Environmental Studies	Master's	
Malaysia	Universiti Malaya	Energy Science	Master's	
		Public Health, Medicine	Master's (Professional)	
Taiwan	National Taiwan University	Management	Master's (Professional)	
		Agriculture	Master's	
	Kasetsart University	Agriculture	Master's	
	Obulala a share their series	Public Health, Medicine	Master's (Professional)	
	Chulalongkorn University	Energy Science	Master's	
Thailand		Public Health, Medicine	Master's (Professional)	
	Mahidol University	Agriculture	Master's	
		Global Environmental Studies	Master's	
	King Mongkut's University of Technology Thonburi	Energy Science	Master's	

Joint Degrees

Country/Region	University	Kyoto University graduate school	Degree
Canada	McGill University	Medicine	Doctoral
Germany	Heidelberg University	Letters	Master's
UK	University of Glasgow	Economics	Master's
Spain	University of Barcelona	(Jointly provided by the three universities)	

Information and Counseling Services



Information and counseling services are available for international researchers and students who have concerns about their studies or about daily life in Japan.

International Student Counseling Office

(For advice on academic studies and life in Japan)



As of April 1, 2024

https://www.kyoto-u.ac.jp/en/education-campus/facilities/international-student-advising

Kyoto University International Service Office (For information about visas, accommodation, and daily life) https://kuiso.oc.kyoto-u.ac.jp/en/



Accommodation

Kyoto University has six accommodation facilities for international students and researchers in Kyoto and Uji cities (approx. 480 rooms in total). The university also provides other diverse housing options in cooperation with private real estate companies.





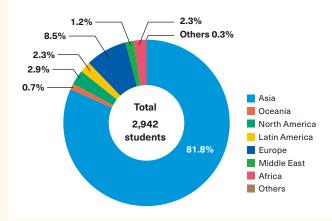
As of April 1, 2024

Students from Abroad

	Undergr	aduates Graduate students		Others ¹				
Country/Region	Under graduates	Non- regular	Master's course	Doctoral course	Profes- sional	Non- regular	Non- regular	Total
	graduates	students	ASIA (2		course	students	students	
Bangladesh			1	4		1	1	7
Bhutan			2					2
Brunei				1			1	2
Cambodia	1		1			1		3
China	81	45	559	801	85	72	31	1,674
India	1		4	21		4	1	31
Indonesia	19	1	31	61	4	7	2	125
Laos			-	2	-			2
Malaysia	6		6	15	2	1	4	34
Maldives	6		2	2		1		2
Mongolia Myanmar	6 9		3	10 15	2	1	2	20 35
Nepal	9		0	5	2	1	2	7
Pakistan			1	9	1	1		11
Philippines	5		7	11	1		2	25
Republic of		_			_	-		
Kepublic of	33	5	41	63	5	8	5	160
Singapore	5	1	3	2			7	18
Sri Lanka	2		-	5	1		1	9
Taiwan	19	7	31	59	10	6	4	136
Thailand	9	3	14	23	1	4	7	61
Timor-Leste			1					1
Viet Nam	7	2	8	18	2	2	2	41
		(OCEAN	IA (21)				
Australia			1	3	2	2	2	10
Fiji			2					2
New Zealand				2			1	3
Papua New			1					1
Guinea								•
Samoa				1			1	2
Solomon			1	1		1		3
<u> </u>		NOR		ERICA	(86)			
Canada	1	NOR	TH AM 4	9	(86)	1	11	26
United States	1	NOR 3			(86) 5	1	11 21	26 60
		3	4 8	9 15	5			
United States of America		3	4 8	9 15 RICA (5 67)		21	60
United States of America Argentine		3	4 8	9 15 <mark>RICA (</mark> 1	5			60 3
United States of America Argentine Belize	3	3	4 8 IN AME	9 15 RICA (1 2	5 67)	5	21	60 3 2
United States of America Argentine Belize Brazil		3	4 8 IN AME 4	9 15 RICA (1 2 13	5 67)	5	21	60 3 2 21
United States of America Argentine Belize	3	3	4 8 IN AME 4 1	9 15 RICA (1 2 13 6	5 67)	5	21	60 3 2 21 8
United States of America Argentine Belize Brazil Chile	3	3	4 8 IN AME 4	9 15 RICA (1 2 13 6 5	5 67)	5	21	60 3 2 21 8 8
United States of America Argentine Belize Brazil Chile Colombia	3	3	4 8 IN AME 4 1 3	9 15 RICA (1 2 13 6	5 67)	5	21	60 3 2 21 8 8 8 1
United States of America Argentine Belize Brazil Chile Colombia Cuba	3	3	4 8 IN AME 4 1	9 15 RICA (1 2 13 6 5	5 67)	5	21	60 3 2 21 8 8
United States of America Argentine Belize Brazil Chile Colombia Cuba Dominican	3	3	4 8 IN AME 4 1 3	9 15 RICA (1 2 13 6 5	5 67)	5	21	60 3 2 21 8 8 8 1
United States of America Argentine Belize Brazil Chile Colombia Cuba Dominican Republic	3	3	4 8 IN AME 4 1 3	9 15 ERICA (1 2 13 6 5 1	5 67)	5	21 1 1 1	60 3 2 21 8 8 8 1 2
United States of America Argentine Belize Brazil Chile Colombia Cuba Dominican Republic El Salvador	3	3	4 8 IN AME 4 1 3	9 15 ERICA (1 2 13 6 5 1	5 67)	5	21 1 1 1 1 1	60 3 2 21 8 8 8 1 2 2
United States of America Argentine Belize Brazil Chile Colombia Cuba Dominican Republic El Salvador Honduras	3	3	4 8 IN AME 4 1 3	9 15 ERICA (1 1 2 13 6 5 1 1	5 67)	5	21 1 1 1 1 1	60 3 2 21 8 8 1 2 2 2 1
United States of America Argentine Belize Brazil Chile Colombia Cuba Dominican Republic El Salvador Honduras Jamaica	3	3	4 8 11 AME 4 1 3 1	9 15 ERICA (1 1 2 13 6 5 1 1 1 2	5 67)	5	21 1 1 1 1 1	60 3 2 21 8 8 1 2 2 1 2 1 2
United States of America Argentine Belize Brazil Chile Colombia Cuba Dominican Republic El Salvador Honduras Jamaica Mexico Peru Uruguay	3	3	4 8 1 4 1 3 1 1	9 15 RICA (1 2 13 6 5 1 1 1 1 2 7	5 67) 1	5	21 1 1 1 1 1	60 3 2 21 8 8 1 2 2 1 2 8
United States of America Argentine Belize Brazil Chile Colombia Cuba Dominican Republic El Salvador Honduras Jamaica Mexico Peru Uruguay Venezuela	2	3 LAT	4 8 4 1 3 1 1 2 2 1	9 15 ERICA (1 2 13 6 5 1 1 1 2 7 4 1	5 67) 1 	5	21 1 1 1 1 1 1	60 3 2 21 8 8 1 2 2 1 2 2 1 2 8 7
United States of America Argentine Belize Brazil Chile Colombia Cuba Dominican Republic El Salvador Honduras Jamaica Mexico Peru Uruguay Venezuela	3	3 LAT	4 8 4 1 3 1 1 2 2 1	9 15 ERICA (1 2 13 6 5 1 1 1 2 7 4 1	5 67) 1 	5	21 1 1 1 1 1 1	60 3 2 21 8 8 1 2 2 1 2 8 7 1
United States of America Argentine Belize Brazil Chile Colombia Cuba Dominican Republic El Salvador Honduras Jamaica Mexico Peru Uruguay Venezuela EURO Austria	2	3 LAT	4 8 4 1 3 1 1 2 1 1 2	9 15 FRICA (1 2 13 6 5 1 1 1 2 7 4 1 1 0 0 0 1	5 67) 1 	5	21 1 1 1 1 1	60 3 2 21 8 8 1 2 2 1 2 8 7 1 1 1 2
United States of America Argentine Belize Brazil Chile Colombia Cuba Dominican Republic El Salvador Honduras Jamaica Mexico Peru Uruguay Venezuela EURO Austria Azerbaijan	2	3 LAT	4 8 4 1 3 1 1 2 2 1	9 15 ERICA (1 2 13 6 5 5 1 1 1 2 7 4 1	5	5 1 1 3 1 2 3 1	21 1 1 1 1 1 1 50)	60 3 2 21 8 8 1 2 2 1 2 1 2 8 7 1 1 2 3
United States of America Argentine Belize Brazil Chile Colombia Cuba Dominican Republic El Salvador Honduras Jamaica Mexico Peru Uruguay Venezuela EURO Austria Azerbaijan Belarus	2	3 LAT	4 8 1 4 1 3 1 1 2 1 1 ewly in 1	9 15 FRICA (1 2 13 6 5 1 1 1 2 7 4 1 2 7 4 1 2 2	5	5 1 1 3 4 tes) (2 1 1 1	21 1 1 1 1 1 1 50)	60 3 2 21 8 8 1 2 2 1 2 8 7 1 2 8 7 1 1 2 3 1
United States of America Argentine Belize Brazil Chile Colombia Cuba Dominican Republic El Salvador Honduras Jamaica Mexico Peru Uruguay Venezuela EURO Austria Azerbaijan Belarus Belgium	2	3 LAT	4 8 4 1 3 1 1 2 1 2 1 1 2 1 1 2	9 15 FRICA (1 2 13 6 5 1 1 1 2 7 4 1 1 0 0 0 1	5	5 1 1 3 4	21 1 1 1 1 1 1 1 50)	60 3 2 21 8 8 1 2 2 1 2 8 7 1 1 2 3 1 8
United States of America Argentine Belize Brazil Chile Colombia Cuba Dominican Republic El Salvador Honduras Jamaica Mexico Peru Uruguay Venezuela EURO Austria Azerbaijan Belarus Belgium Bulgaria	2	3 LAT	4 8 1 4 1 3 1 1 2 1 newly in 1 1 2 1	9 15 FRICA (1 2 13 6 5 1 1 1 2 7 4 1 2 7 4 1 2 2	5	5 1 1 3 4 tes) (2 1 1 1	21 1 1 1 1 1 1 50)	60 3 2 21 8 8 1 2 2 1 2 8 7 1 2 3 1 8 3
United States of America Argentine Belize Brazil Chile Colombia Cuba Dominican Republic El Salvador Honduras Jamaica Mexico Peru Uruguay Venezuela EURO Austria Azerbaijan Belarus Belgium Bulgaria Croatia	3 2 PE (Inc)	3 LAT	4 8 4 1 3 1 1 2 1 1 2 1 1 2 1 1 2 1 1 2 1 1	9 15 FRICA (1 2 13 6 5 1 1 1 2 7 4 1 2 7 4 1 2 2	5	5 1 1 3 4 1 1 4 1	21 1 1 1 1 1 50) 1 1	60 3 21 8 8 1 2 1 2 8 7 1 2 3 1 8 3 1 8 3 1
United States of America Argentine Belize Brazil Colombia Cuba Dominican Republic El Salvador Honduras Jamaica Mexico Peru Uruguay Venezuela EURO Austria Azerbaijan Belarus Belgium Bulgaria Croatia Finland	2	3 LAT	4 8 4 1 3 1 1 2 1 1 2 1 1 2 1 1 1 1 1	9 15 FRICA (1 2 13 6 5 1 1 1 2 7 4 1 2 7 4 1 2 2 2	5 37) 1 1 1 1 1 1 1 1 1	5 1 1 1 1 1 1 1 4 1 1 2	21 1 1 1 1 1 50) 1 1 2	60 3 2 21 8 8 1 2 1 2 3 7 1 2 3 1 8 3 1 8 3 1 6
United States of America Argentine Belize Brazil Chile Colombia Cuba Dominican Republic El Salvador Honduras Jamaica Mexico Peru Uruguay Venezuela Peru Uruguay Venezuela EURO Austria Azerbaijan Belgium Bulgaria Croatia Finland France	3 2 PE (Inc)	3 LAT	4 8 4 1 3 1 1 2 1 1 2 1 1 2 1 1 2 1 1 2 1 1	9 15 ERICA (1 2 13 6 5 1 1 1 2 7 4 1 1 2 7 4 1 1 2 2 2 2 2 8	5	5 1 1 3 4 1 1 4 1	21 1 1 1 1 1 50) 1 1	60 3 2 21 8 8 1 2 1 2 3 1 2 3 1 2 3 1 6 49
United States of America Argentine Belize Brazil Chile Colombia Cuba Dominican Republic El Salvador Honduras Jamaica Mexico Peru Uruguay Venezuela EURO Austria Azerbaijan Belarus Belarus Belarus Belarus Belarus Belarus Belarus Belarus Belarus	3 2 2 PE (Incl 1 1	3 LAT	4 8 4 1 3 1 1 2 1 1 2 1 1 2 1 1 1 2 1 1 2	9 15 RICA (1 2 13 6 5 1 1 1 2 7 4 1 1 2 7 4 1 1 2 7 4 1 1 2 7 4 1 1 8 1 1 1 1 1 1 1 1 1 1 1 1 1	5 67) 1 	5 1 1 1 1 2 26	21 1 1 1 1 1 1 1 50) 1 1 2 7	60 3 2 21 8 1 2 1 2 1 2 3 1 2 3 1 6 49 1
United States of America Argentine Belize Brazil Chile Colombia Cuba Dominican Republic El Salvador Honduras Jamaica Mexico Peru Uruguay Venezuela EURO Austria Azerbaijan Belarus Belgium Bulgaria Croatia Finland France Georgia Germany	3 2 PE (Inc)	3 LAT	4 8 4 1 3 1 1 2 1 1 2 1 1 2 1 1 1 2 1 1 1 2 8	9 15 RICA (1 2 13 6 5 1 1 1 2 7 4 1 1 2 7 4 1 1 2 2 2 2 8 8 1 5	5 37) 1 1 1 1 1 1 1 1 1	5 1 1 1 1 1 1 1 4 1 1 2	21 1 1 1 1 1 50) 1 1 2	60 3 21 8 1 2 1 2 1 2 3 1 2 3 1 6 49 1 55
United States of America Argentine Belize Brazil Chile Colombia Cuba Dominican Republic El Salvador Honduras Jamaica Mexico Peru Uruguay Venezuela EURO Austria Azerbaijan Belarus Belgium Bulgaria Croatia Finland France Georgia Germany Greece	3 2 2 PE (Incl 1 1	3 LAT	4 8 4 1 3 1 1 2 1 1 2 1 1 2 1 1 1 2 1 1 2	9 15 RICA (1 2 13 6 5 1 1 1 2 7 4 1 1 2 7 4 1 1 2 7 4 1 1 2 7 4 1 1 8 1 1 1 1 1 1 1 1 1 1 1 1 1	5 67) 1 	5 1 1 1 1 2 26	21 1 1 1 1 1 1 1 50) 1 1 2 7 11	60 3 21 8 1 2 1 2 1 2 3 1 2 3 1 2 3 1 6 49 1 55 2
United States of America Argentine Belize Brazil Chile Colombia Cuba Dominican Republic El Salvador Honduras Jamaica Mexico Peru Uruguay Venezuela EURO Austria Azerbaijan Belarus Belgium Bulgaria Croatia Finland France Georgia Germany Greece Hungary	3 2 2 PE (Incl 1 1	3 LAT	4 8 4 1 3 1 1 2 1 1 2 1 1 2 1 1 1 2 1 1 1 2 8	9 15 RICA (1 2 13 6 5 1 1 1 2 7 4 1 1 2 7 4 1 1 2 2 2 2 8 8 1 5	5 67) 1 	5 1 1 1 2 26 28	21 1 1 1 1 1 1 1 50) 1 1 1 2 7 11 1 1	60 3 2 21 8 1 2 1 2 3 1 2 3 1 2 3 1 2 3 1 55 2 1
United States of America Argentine Belize Brazil Chile Colombia Cuba Dominican Republic El Salvador Honduras Jamaica Mexico Peru Uruguay Venezuela EURO Austria Azerbaijan Belarus Belgium Bulgaria Croatia Finland France Georgia Germany Greece Hungary Iceland	3 2 2 PE (Incl 1 1	3 LAT	4 8 11 3 1 1 1 2 1 1 2 1 1 1 2 1 1 1 2 1 1 1 2 1 1 1 2 1 1 1 2 1 1 1 2 1 1 1 2 1 1 1 2 1 1 1 2 1 1 1 2 1 1 1 1 2 1 1 1 1 2 1	9 15 RICA (1 2 13 6 5 1 1 1 2 7 4 1 1 2 7 4 1 1 2 2 2 2 8 8 1 5	5 67) 1 	5 1 1 1 1 2 26	21 1 1 1 1 1 1 1 50) 1 1 2 7 11	60 3 2 21 8 8 1 2 1 2 8 7 1 2 8 7 1 2 3 1 8 3 1 8 3 1 6 49 1 555 2 1 2
United States of America Argentine Belize Brazil Chile Colombia Cuba Dominican Republic El Salvador Honduras Jamaica Mexico Peru Uruguay Venezuela EURO Austria Azerbaijan Belagium Belagium Belagium Belagium Bulgaria Croatia Finland France Georgia Gerece Hungary Iceland Ireland	3 2 2 PE (Incl 1 1	3 LAT	4 8 11 3 1 1 2 1 1 2 1 1 2 1 1 2 1 1 2 1 1 2 1 1 2 1 1 2 1 1 2 1 1 1 2 1 1 1 2 1 1 1 2 1 1 1 2 1 1 1 2 1 1 1 1 2 1 1 1 1 2 1	9 15 RICA (1 2 13 6 5 1 1 2 7 4 1 2 7 4 1 2 7 4 1 2 7 4 1 1 2 7 4 1 1 2 7 4 1 1 2 7 4 1 1 1 2 7 4 1 1 1 2 7 4 1 1 1 1 1 1 1 1 1 1 1 1 1	5 67) 1 	5 1 1 1 1 2 26 28 1 1	21 1 1 1 1 1 1 1 50) 1 1 1 1 1 1 1 1 1 1 1 1 1	60 3 21 8 8 1 2 1 2 8 7 1 2 8 7 1 2 3 1 8 3 1 8 3 1 8 3 1 6 499 1 555 2 1 2 1 2 1 2 1 2 1 2 1 2 1 2 1 2 1 2 1 2 1 3
United States of America Argentine Belize Brazil Chile Colombia Cuba Dominican Republic El Salvador Honduras Jamaica Mexico Peru Uruguay Venezuela EURO Austria Azerbaijan Belarus Belgium Bulgaria Croatia Finland France Georgia Germany Greece Hungary Iceland	3 2 2 PE (Incl 1 1	3 LAT	4 8 11 3 1 1 1 2 1 1 2 1 1 1 2 1 1 1 2 1 1 1 2 1 1 1 2 1 1 1 2 1 1 1 2 1 1 1 2 1 1 1 2 1 1 1 2 1 1 1 2 1 1 1 1 2 1 1 1 1 2 1	9 15 RICA (1 2 13 6 5 1 1 1 2 7 4 1 1 2 7 4 1 1 2 2 2 2 8 8 1 5	5 67) 1 	5 1 1 1 2 26 28	21 1 1 1 1 1 1 1 50) 1 1 1 2 7 11 1 1	60 3 2 21 8 8 1 2 1 2 8 7 1 2 8 7 1 2 3 1 8 3 1 8 3 1 6 49 1 555 2 1 2

As of May 1, 2024								
	Undergraduates		Graduate students			Others ¹		
Country/Region	Under graduates	Non- regular students	Master's course	Doctoral course	Profes- sional course	Non- regular students	Non- regular students	Total
Norway				ĺ		1		1
Poland				3			1	4
Portugal				3				3
Republic of North Macedonia			1					1
Romania		2					1	3
Russia			2	5	1	1		9
Serbia						1	1	2
Spain		2	2	4		2	4	14
Sweden				1		2	4	7
Switzerland			1			3		4
Ukraine						1	12	13
United Kingdom	1		6	5	1		13	26
Uzbekistan			1	3			10	4
OLDONIOLUT		М		AST (3	6)			-
Iran		1	4	9	,	1	1	16
Israel			-	1		1	1	2
Jordan			1	1			1	1
Kuwait		1	1	1				
Lebanon	1	1		2				2
Oman	I		- 1	2				-
Saudi Arabia			1	4				1
				1				1
Syria				3				3
Turkey			1	1	1		2	5
United Arab Emirates				1				1
Yemen					1			1
		-	AFRIC	A (67)	r		r	
Algeria				4				4
Cameroon				1				1
Egypt		2	4	11			3	20
Ethiopia							1	1
Gabon							1	1
Ghana						1	1	2
Kenya			3	8				11
Madagascar				2				2
Malawi				2		1		3
Mali							1	1
Morocco		1		2				3
Mozambique				1				1
Nigeria			2	2		1		5
Republic of South Africa				2				2
Rwanda				2				2
Tanzania			1	2				3
Tunisia			•	2				2
Uganda				2				2
Zambia		1		-				1
			Other	's (9)		1		1
Others		1	1	<u>5 (9)</u> 1			6	9
			Tot			I	0	3
	214	84	803	1,310	131	208	192	2,942
	214	04	003	1,310	131	200	192	2,342

¹Research centers and other academic facilities



Lithuania

Luxembourg

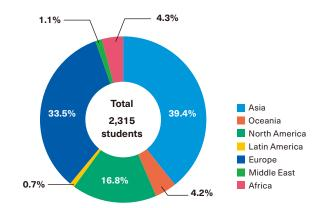
Netherlands

Students going Abroad

Country/Region	Under- graduates	Master's course	Doctoral course	Profes- sional course	Non- regular students	Total
	1	ASIA (9			1	
Bangladesh	1		4			5
Bhutan Cambodia			5		1	5 7
China	57	39	69		5	170
India	3	6	26	1	Ŭ	36
Indonesia	7	31	38			76
Laos	2	1	15		1	19
Malaysia	2	13	24		2	41
Maldives			1			1
Mongolia Myanmar		1	3			4 5
Nepal		6	11			17
Philippines	3	3	4			10
Republic of Korea	24	43	77		6	150
Singapore	5	23	25	1	1	55
Sri Lanka			5			5
Taiwan	14	49	51	2		116
Thailand	31	56	40	1		128
Timor-Leste Viet Nam	0.1	2	1		4	3
viet Nam	24	17 CEANIA	17		1	59
Australia	21	8	32	1		62
Fiji	21	1	02			1
Micronesia	1					1
New Zealand	25	3	2	1		31
Palau			1			1
Tonga		1				1
		HAMER				
Canada	14	9	33	1		57
United States of America	82	80	159	10		331
America	LATI	N AMER	ICA (17)		<u> </u>	
Barbados		1				1
Brazil		1	2			3
Chile		2	2			4
Colombia	1		2			3
Cuba		1				1
Dominican Republic	1		- 1			1
Jamaica Mexico		1	1			1
IVIEXICO	F	UROPE (ļ			3
Austria	28	9	28	4		69
Belgium	7	5	11			23
Bosnia and			1			1
Herzegovina						
Bulgaria			1			1
Croatia Cyprus		1	5			6
Czech Republic		1	5			1 6
Denmark	2	2	5			9
Finland	2	3	5			10
France	30	30	58	2		120
Georgia		1				1
Germany	16	47	72	5	1	141
Greece	2	2	10			12
Hungary Iceland	3	2	3			8
Ireland	2	5	9			16
Italy	3	16	32			51
Kazakhstan	2					2
Kyrgyz Republic			7			7
Luxembourg	3		3			6
Malta	3	1	2			6
Netherlands	9	5	12			26
Norway Poland	1	2	6 5			8 10
Portugal	2	6	6			10
Serbia	-	1				1
Slovakia		1				1
Spain	2	21	13			36
Sweden	2	5	22		1	30
Switzerland	4	8	22			34

2023 academic year (Apr. 1–Mar									
Country/Region	Under- graduates	Master's course	Doctoral course	Profes- sional course	Non- regular students	Total			
Tajikistan			1			1			
United Kingdom	31	26	58	1		116			
Uzbekistan			2			2			
MIDDLE EAST (25)									
Iran			2			2			
Israel			2			2			
Kuwait	1					1			
Oman		1	1			2			
Saudi Arabia			1			1			
Turkey	1	4	4		1	10			
United Arab Emirates	1	2	4			7			
	A	FRICA (100)			-			
Algeria			2			2			
Benin			1			1			
Botswana			1			1			
Cameroon			7			7			
Democratic Republic of the Congo			2			2			
Egypt			3			3			
Ethiopia	1	1	5			7			
Gabon		1	2			3			
Gambia			1			1			
Ghana			2			2			
Kenya		2	10			12			
Madagascar		4	8			12			
Malawi		1	3			4			
Morocco			2			2			
Mozambique		1	2			3			
Namibia			3			3			
Niger			1			1			
Republic of South Africa	1	1	4			6			
Rwanda			1			1			
Senegal			3			3			
Tanzania		1	7			8			
Tunisia		1	1			2			
Uganda		1	3			4			
Zambia	1	2	7			10			
		Total							
	476	627	1,162	30	20	2,315			
						1			

In the 2023 academic year, overseas travel increased compared to the previous year, as restrictions on international travel imposed due to the COVID-19 pandemic were eased.



13 -